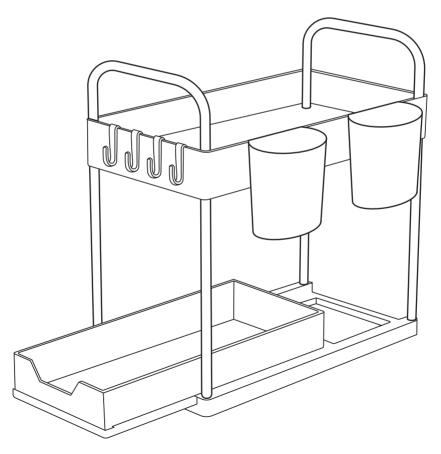
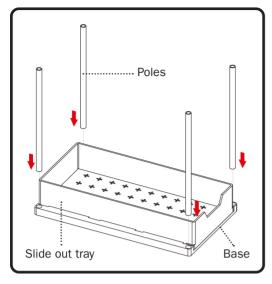


Under Sink Storage Kitchen Organiser (Pack of 2)

Information for use

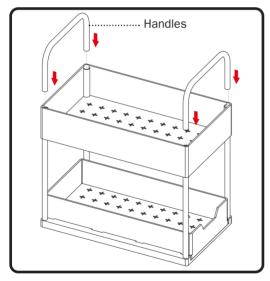


Thank you for purchasing these Under Sink Storage Kitchen Organisers from DMD Collective. Please read through all the information in this document and keep it for future reference.

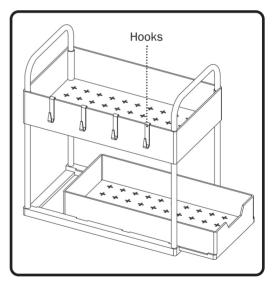


Top tray

- 1). Slot the poles into the 4 corners of the unit base.
- 2). Attach the top tray to the poles.



3). Slot the handles into the top tray.



4). Hang the 4 hooks & 2 baskets to side of the top tray.